

Science for a Better Life

A Global Leader in Health & Nutrition

/////////

Liam Condon May 19, 2021

BMO Annual Farm to Market Conference





Cautionary Statements Regarding Forward-Looking Information

This presentation may contain forward-looking statements based on current assumptions and forecasts made by Bayer management.

Various known and unknown risks, uncertainties and other factors could lead to material differences between the actual future results, financial situation, development or performance of the company and the estimates given here. These factors include those discussed in Bayer's public reports which are available on the Bayer website at http://www.bayer.com/.

The company assumes no liability whatsoever to update these forward-looking statements or to conform them to future events or developments.

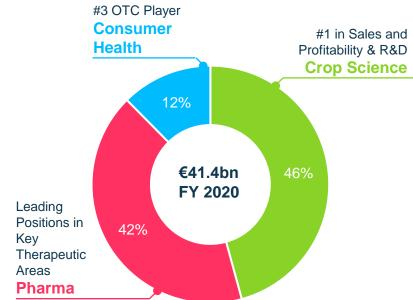


Bayer: A Global Leader in Health and Nutrition

Well Positioned to Create Value in Growing Markets using Science to Address Societal Megatrends



Bayer Group Sales



¹Source: Company Estimates

²Source: IQVIA MIDAS MAT Q3-20

³Source: Nicholas Hall & Company DB6



Global Megatrends in Health & Nutrition

Attractive Macro Drivers of Our Strategy and Underpin the Need for Innovation

Pharma/Consumer Health **Crop Science Growing Population Aging Population Pressure on Ecosystems** People 60+ +2.2bn +50% -20% more than people¹ -17% doubling¹ more food and feed 2016 2050 required to meet Harvest losses from growing demand² climate change³ Significant loss in >20% of total population¹ arable land per capita4 Preserve and Secure sufficient Use natural resources more efficiently and responsibly restore health supply of quality food

Our Mission

Societal

Needs

Megatrends

through

2050

We leverage science to address these societal needs – with the ultimate goal to improve people's lives



¹ UNDESA 2017 (United Nations Department of Economic and Social Affairs, Population Division (2017). World Population Prospects: The 2017 Revision)

² FAO 2017, (FAO Global Perspective Studies)

³ Nelson et. al, (2014); FAO 2016 "Climate change and food security"

⁴ FAOSTAT (accessed Oct 30, 2018) for 1961-2016 data on land, FAO 2012 for 2030 and 2050 data on land, and UNDEDA 2017: World Population Prospects for world population data



Leadership and Innovation Set the Course for Our Future Growth

Key Growth Drivers



Long-term megatrend tailwinds are propelling growing demand in the Life Sciences



Number one position in Ag inputs and leading positions in key Pharma and Consumer categories



World-class innovation: technological breakthroughs driven by the bio-revolution



Accelerated transformation and further efficiency gains in our operations



Focus on sustainability to create new value

Crop Science Innovation Pipeline

Annual R&D Investment:

€2.0bn

Key Current Launch Products:









Key Mid-/Late-Stage Pipeline Opportunities:

Short Stature Corn

SmartStax PRO

Soybean **Herbicide Trait** Stack with



Five-

Fox Supra (Indiflin®)1

Tolerances

Pharmaceuticals Innovation Pipeline

Annual R&D Investment:

€2.7bn

Key Current Launch Products:







Key Mid-/Late-Stage Pipeline Opportunities:

Finerenone

CKD in T2 Diabetes Patients

Thrombo-embolic diseases

Factor XI(a) portfolio

Heart Failure

Elinzanetant (KaNDy NT-814)

Vasomotor symptoms during menopause

P2X3 Receptor Antagonist

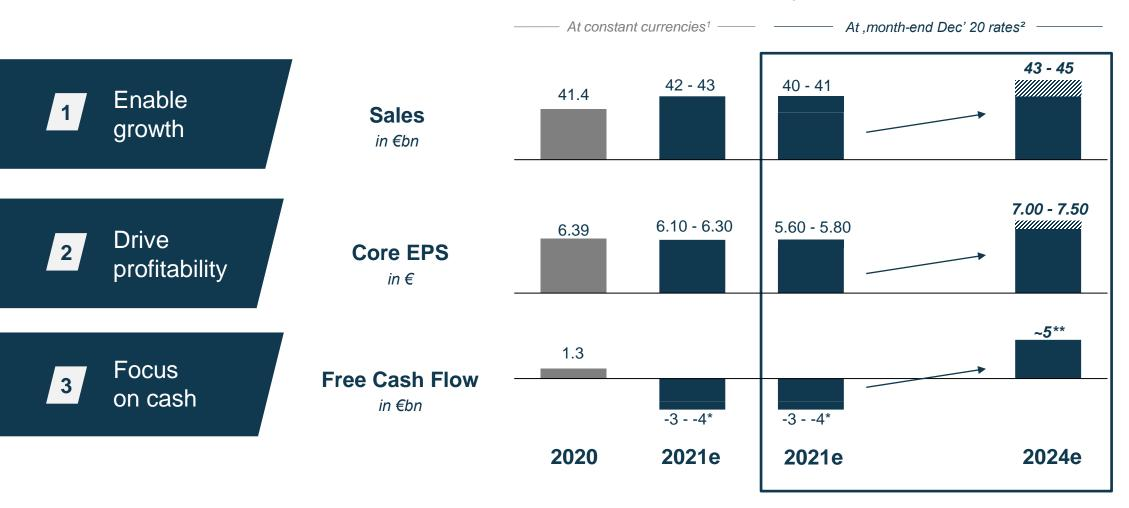
Multi-indication opportunity

Note: Subject to regulatory approvals and pending registrations. Represents a subset of the pipeline. ¹ In collaboration with Sumitomo



Profitable Growth Expected in the Mid-Term

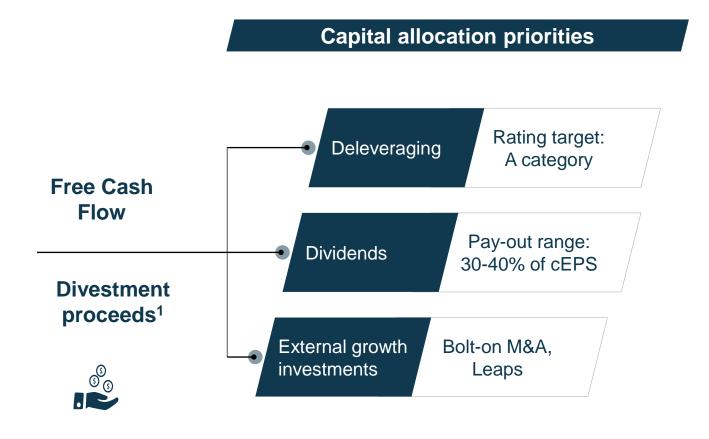
Anticipate €43-45bn Sales and €5bn in Annual Free Cash Flow by 2024 for the Group

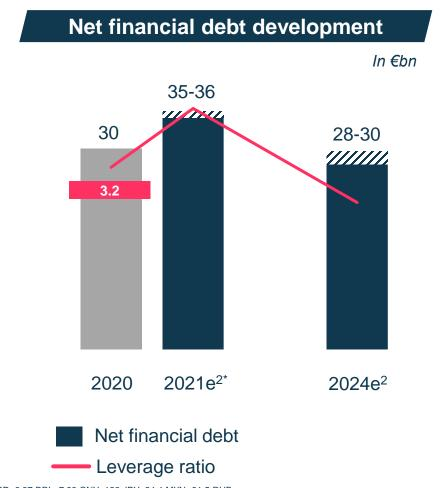




Disciplined Capital Allocation to Delever, Pay Dividends and Invest

Expect Net Debt to Increase in 2021 with Planned Settlements and Return to €28-30bn by 2024





¹ From non-strategic divestments below divisional level and sale of other fixed assets ² Currency assumptions based on month-end December spot rates (1 EUR=) 1.23 USD, 6.37 BRL, 7.98 CNY, 126 JPY, 24.4 MXN, 91.5 RUB
* incl. expected currency impact of ~-€1bn (Impact is calculated as difference to constant currencies) ### = Indicates corridor between high- and low case



Ambitious Measurable Targets for Sustainable Development

2030 Targets in Line with UN SDGs and Our Vision; *Health for All, Hunger for None*

Help more PEOPLE thrive: Drive growth in underserved regions



Support 100m¹ smallholder farmers in LMIC²



Provide 100m¹ women in LMIC with access to modern contraception



Expand access to self-care for 100m¹ people in underserved³ communities



Decrease ECOLOGICAL footprint: Drive growth through sustainable resource use



Climate neutrality at own sites + reduced emissions in our supply chain

- # 42%¹ reduction target for Scope 1 & 2⁴
- // 12.3%¹ reduction target for Scope 3⁴
- + Net Zero emission target until 2050 in line with long term goal of Paris Agreement (Scope 1, 2 & 3)⁴

Established a Sustainability Council comprised of highly renowned experts to provide advice and review progress on sustainable business strategy and social innovation in consultation with our CEO and Boards

¹ LMIC: low and middle income countries - All countries included in the World Bank list as per 1 July 2019.

² Baseline(2019). Numbers reflect people; preliminary figures; pending external audit: ~42m smallholder farmers; ~38m women; ~41m people; 3.7m tCO₂e for Scope 1&2; 10m tCO₂e for Scope 3.

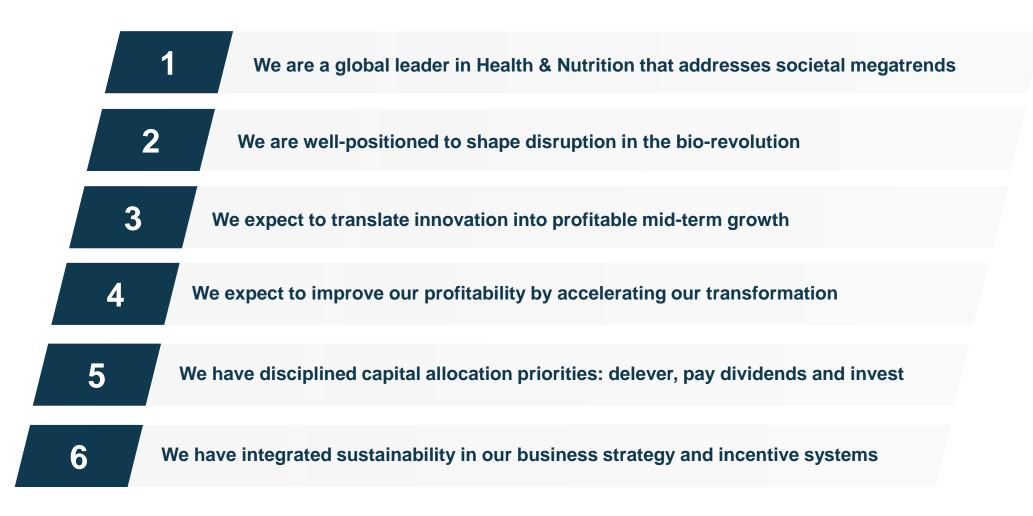
³ Underserved: Economically or medically.

⁴ Scope 1: emissions from own operations; Scope 2: emissions from purchased energy; Scope 3: emissions along the value chain



Investment Thesis

Key Takeaways





Shaping the

Future of Agriculture





Shaping the Future of Agriculture

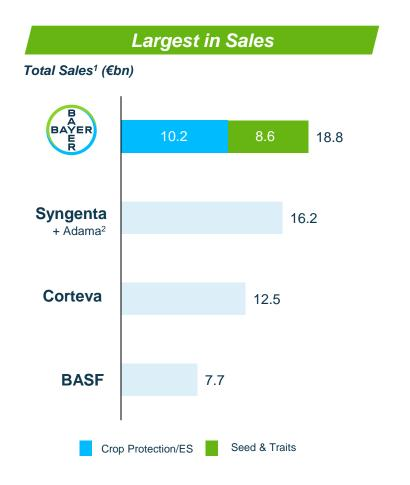
- 1 Market & Position
- 2 Strategy
- 3 Operational Performance
- 4 World-Class Innovation

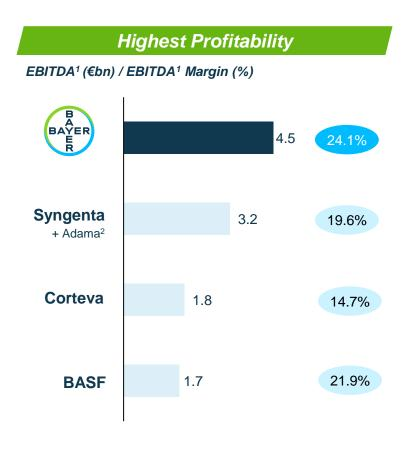
- 5 Digital Transformation
- 6 New Standards in Sustainability
- 7 Financial Targets



The Established Leader in Crop Science

Industry Leading Sales, Profitability and Unmatched Investment in R&D to Fund Future Growth



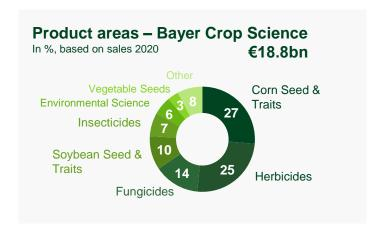


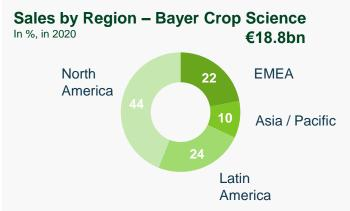
¹ Company information; exchange rate: FY 2020: ~1.14 USD/EUR. EBITDA before special items. FY2020 sales

² Represents the legacy Syngenta results plus Adama

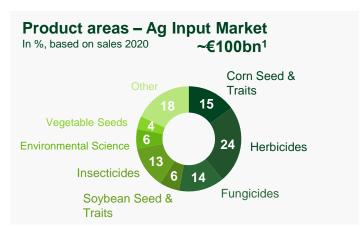


Global #1 in Seed & Traits with Leading Crop Protection Portfolio











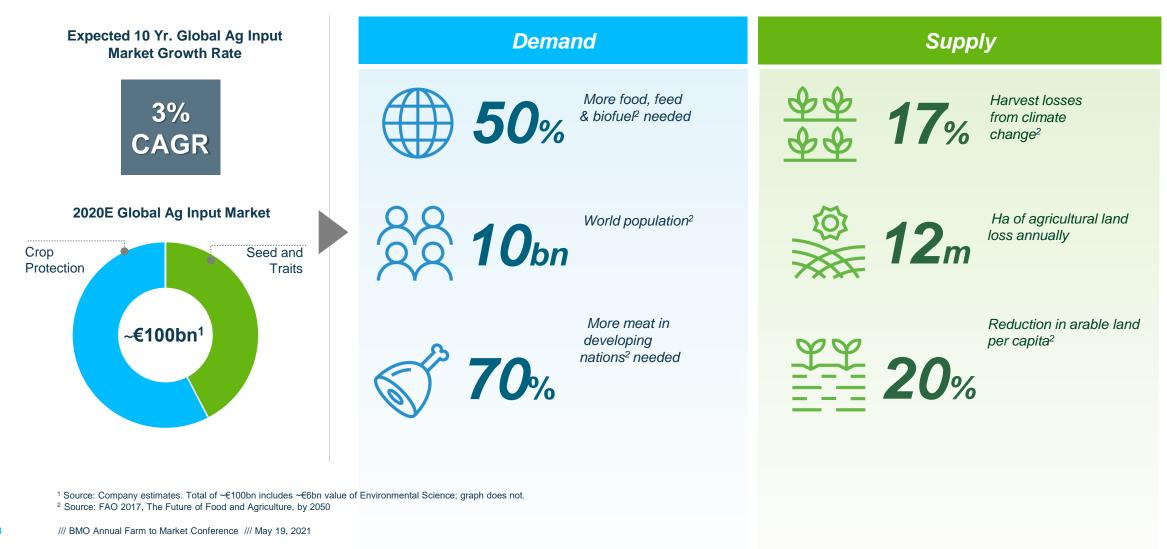


¹ Source: Company estimates. Market positions based on 2019 data.



Megatrends Drive Market Growth and Need for Innovation

Ag Market Remains Attractive with Expected ~3% CAGR¹ to 2030





Four Core Pillars Anchor our Vision to Shape Agriculture

Plan to Out-Perform the Market and Expand Leadership in Innovation, Digital and Sustainability





A Clear Plan to Accelerate Growth and Outperform the Market

		2021:	Transition		2022-2024: Acceleration		
		Sales Growth ¹ ~ 2%	EBITDA Margin² ~23%		Sales Growth ¹ 3% to 5%	EBITDA Margin ² 27% to 29%	2024e
	1	Deliver growth in	crop protection sa	lles through new pro	oducts, integrated	d offerings	
2	Gr	ow corn seed &	traits with annual p	portfolio refresh and	new insect traits	5	
3	Upg	grade the Americ	cas to next-gen soy	ybean trait technolog	gy		
4	Impler	ment new vegeta	able seeds strategy	y and launch new tra	aits in cotton to c	Irive growth	
5 A	chieve p	olanned 2022 sy	nergies in 2021; a	ccelerate with new e	efficiency prograr	m until 2024	

¹ Currency and portfolio adjusted

² Before special items. Currency assumptions based on month-end December spot rates (1 EUR=) 1.23 USD, 6.37 BRL, 8.00 CNY, 127 JPY, 24.4 MXN, 91.9 RUB



Innovation, Integrated Offerings Drive Crop Protection Growth



¹ Company estimates, currency and portfolio adjusted.



Deploying New Corn Hybrids and Traits to Grow Sales

Expect 3-4%² Sales CAGR 2020-'24 in Corn Seed & Traits

Mid-Term Key Growth Drivers in Corn

Deploying >150 new hybrids annually around the globe to grow leading germplasm share in corn key growing regions.



United States #1 Market Pos.

Market Size: ~91m acres

Germplasm Share: >50%

Mexico	#1 Market Pos.
Market Size:	~20m acres
Germplasm Share:	>65% ²

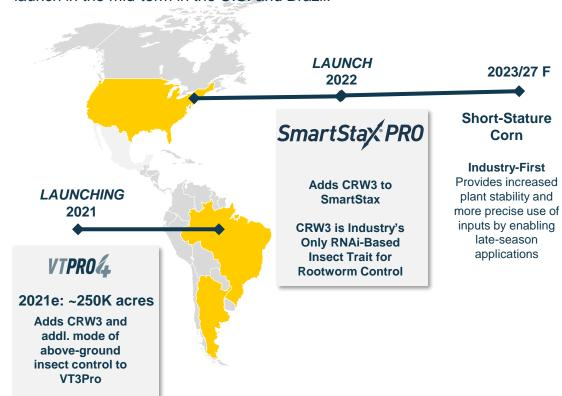
Brazil	#1 Market Pos.
Market Size:	~48m acres
Germplasm Share ¹ :	~30%

Argentina	#1 Market Pos.
Market Size:	~18m acres
Germplasm Share:	~60%²

Europe	# $2_{ m Market\ Pos.}$
Market Size ¹ :	~60m acres
Germplasm Share:	~20%

South Africa	#1 Market Pos.
Market Size:	~6m acres
Germplasm Share:	>70%

Launching CRW3 as a part of VTPro4 and SmartStax Pro stacked offerings in the near-term; game-changing short-stature corn expected launch in the mid-term in the U.S. and Brazil.



Note: Size of market, market position and germplasm share measured as of 2020.

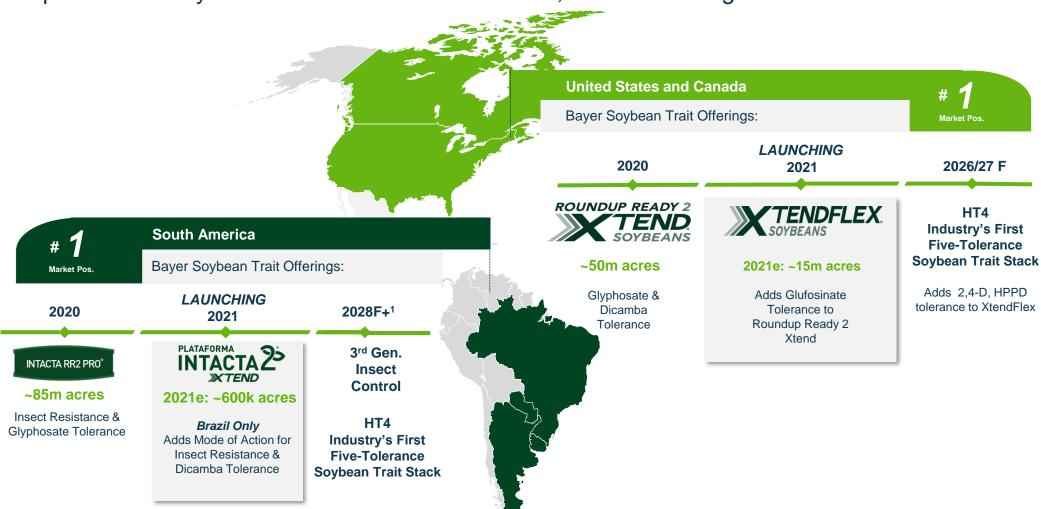
¹Eu27 +UK, Russia and Ukraine ²In hybrid corn market only

² Currency and portfolio adjusted



Upgrading the Americas to Next-Gen Soybean Trait Technology

Expect 1-2%² Soybean S&T Sales CAGR 2021-'24, After Stabilizing in 2021 Transition Year



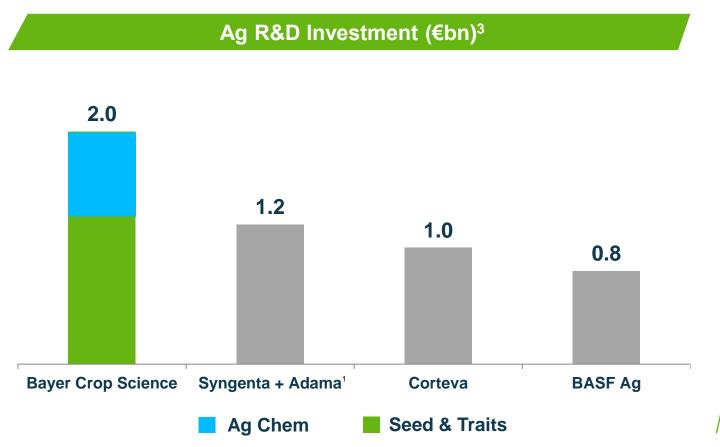
¹ Launch timing reflects Brazil

²Currency and portfolio adjusted



R&D Investment Powers Industry-Leading Portfolio

Shaping the Future of Agriculture with Sector's Most Productive Innovation Platform



#1 R&D Platform in Crop Science



Fueled by ~7,100 R&D employees² in >50 countries

¹ Represents the legacy Syngenta results plus Adama. Excludes non-agro business sales of ADAMA (nutritional supplements, aromatic products, industrial products). Syngenta Group formal reporting did not begin until H1 2020.

Includes permanent and temporary employees

³ Company information; exchange rate: FY 2019: ~1.14 USD/EUR. 2020 Reported results for all companies except Syngenta = 2019 reported results. Bayer R&D excludes impairment charges.



Unmatched Innovation Pipeline is Set to Drive Growth

Total Pipeline Peak Sales Potential up to €30bn²; ~50% Incremental

	Corn S&T	Soybean S&T	Herbicides	Fungicides	Insecticides	Other, Vegetable Seeds, Environmental Science
Peak Sales Potential	~€10-11bn	~€4-5bn	~€3bn	~€3bn	~€2bn	~€5-6bn
Expected Ongoing Refreshment	150+ New Hybrids Commercialized Annually	150+ New Varieties Commercialized Annually	35+ New Formulation Launches in the next Decade	New Formulation Launches in the next Decade	20+ New Formulation Launches in the next Decade	~130 Vegetable Hybrids/Varieties Commercialized Annually New Formulation Launches in the next Decade
es 24	SmartStax PR0	TENDFLEX	INCELO°	DELARO Complete	Plenexos (Spidoxamat)	Thryvon"
aunches 1 – 2024	VTPRO4	INTACTA 25	M ateno [°]	iblon () (Isoflucypram)	Belt Smart	Carbon Business Model
Product Launches 2021 – 2024	Short Stature Corn Hybrids			Fox Supra (Indiflin®) ¹ Xivana (Fluoxapiprolin) ³		
Planned P	Short Stature Corn Trait	Soybean Herbicide Trait Stack with Five- Tolerances	New Non-Selective PPO Herbicide ¹	New Fungicide for Asian Soybean Rust ³	Decis Phoenix	4 th Generation Bollgard Cotton Trait
Select	Next Generation Herbicide Tolerance Traits	3 rd Gen. Soybean Insect-Control Trait	New Mode of Action Herbicide		Novel Mite Solution	Dicamba-Tolerant Canola Trait
1	Note: Subject to regulatory approvals and pen In collaboration with Sumitomo ² Company // BMO Annual Farm to Market Conference /	estimate ³ Products not registered in all juriso				



Short-Stature Corn Offers Transformational Shift in Production

Anticipated Fit on >220m Acres Enabled by Three Development Approaches

Field Plots Around the Globe Demonstrate Key Features and Benefits of Short-Stature Corn



Game-Changing Innovation

- Unparalleled production stability with improved standability in high winds and challenging weather conditions
- Annual yield losses due to stalk lodging in the U.S. range from 5% to 25%¹



Digitally Optimized System

- Extended in-season crop access due to shorter height
- Supports tailored solutions with precise inseason crop protection





More Sustainable Future

- Potential to optimize use of key nutrients like nitrogen, as well as reducing land and water requirements
- Opportunity to plant at higher densities, as evidenced in Vitala commercial beta in Mexico





¹ Purdue University (http://www.extension.purdue.edu/ay/ay-262.html



Digital Platform is Core To Driving Growth

Enabler of Tailored Solutions and New Business Models

1 Expand Industry-Leading Platform

- ~150m subscribed acres in 2020
- #1 brand in digital ag
- Operate in 23 countries



- Largest database of grower and field trial seed performance data in industry
- >70 partners on platform

2 Unlock
Growth from
New Digital
Business
Models

Tailored Solutions

Carbon Farming

Smallholder Access

- Showcasing portfolio strength
- Predicting seed & chemistry performance
- Partnering on outcomes

 Translating unique knowledge of on-farm practice into carbon credits Scalable, end-to-end smallholder support through value-chain partnerships & common data foundation



Envision 100% of 2030 Sales Enabled by Digital Enhancements and Increasingly Based on Partnered Outcomes

1 Includes sales projections from outcome based business models and carbon models only. Additional sales volumes of seed or crop protection as a result of tailored recommendations not considered in the estimate, nor are increased sales to smallholder farmers.



Setting the Standard for Sustainability and Biodiversity in Agriculture

Bayer's 2030 Sustainability Commitments

Advancing a carbon-zero future for agriculture

Reduction of field greenhouse gas emitted per kg of crops produced

- Climate-smart practices:
 - No-tillage Highly Productive Crops
- Cover Crops Precision Agriculture
- Optimize use of synthetic fertilizers through the use of microbes



Produce higher-yielding crops with fewer natural resources and inputs

Reduction in Crop **Protection impact** on the environment

Climate FieldView for precision application of crop protection



Resistant traits help to reduce INTACTA 25 crop protection use



Develop and promote crop protection solutions with lower environmental impact

Empower 100 million smallholder farmers to access sustainable Ag solutions

Smallholders benefit from access to products, services and partnerships

Enhancing social innovation (e.g. with Better Life Farming)



Digital transformation with **FarmRise**



Introduce new, higher-yielding, resource efficient rice hybrids





Crop Science Mid-Term Targets

A Clear Plan to Outperform the Market and Expand Industry-Leading Profitability

Sales / Sales Growth						
— Actual —	—— сра ——	At month-end Dec. 20 rates ¹				
2020	2021e	2021e	2022-'24e			
€18.8bn	~ 2%	~€18bn	3% to 5%			

Crop Science

EBITDA Margin (before special items)					
At month-end Dec. 20 rates ¹					
2020	2021e	2024e			
24.1%	~ 23%	27% to 29%			

Science

Crop

cpa: currency and portfolio adjusted

	Divisional Drivers						
CAGR cpa 2020-'24 ²			les:				
	3-4%	•	Herbicides: Xtendimax with VaporGrip Xtra recovery, Bayer Plus and other integrated offerings, pricing				
	6-7%	•	Fungicides and Insecticides : New products like Fox Xpro, iblon, Luna and Vayego, integrated offerings				
	3-4%	•	Corn S&T: New hybrids, VTPro4 and SmartStax PRO traits				
Decline 2021, th	e in 1-2%	•	Soybean S&T : Transition in 2021, then grow thereafter with trait upgrades in the Americas				
	4-5%	•	Vegetable Seeds: New hybrids/varieties				
_	1-2%	•	Other: ThryvOn Technology, U.S.and Brazil cotton, offset by loss of TSA sales to BASF				

cEBITDA:

· Pricing lift from innovation and FX recovery in Brazil, augmented by new cost efficiency program; assumes Dec. 20 currency rates throughout plan.

¹Currency assumptions based on month-end December spot rates (1 EUR=) 1.23 USD, 6.37 BRL, 7.98 CNY, 126 JPY, 24.4 MXN, 91.5 RUB.

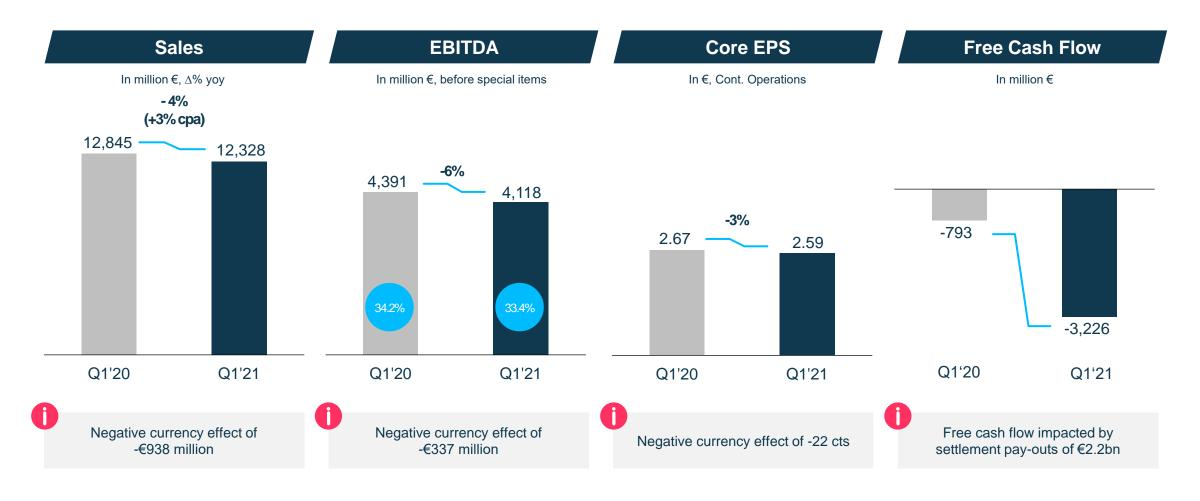
²CAGR from 2020 base year.



1Q2021 Recap



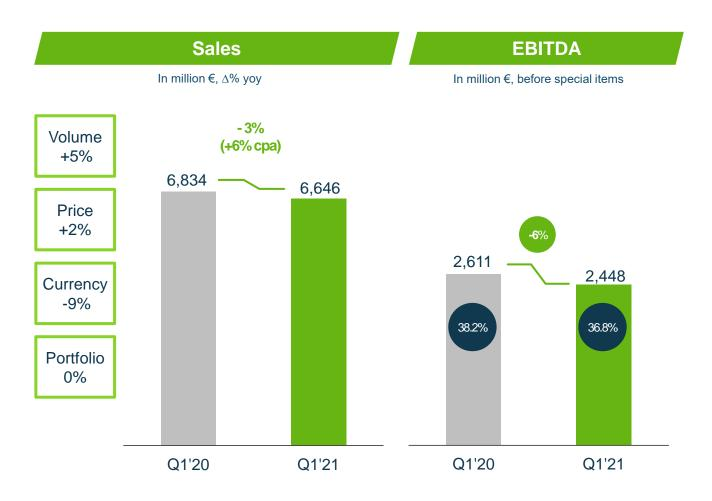
Good Underlying Momentum Masked by Currency Headwinds



[●] EBITDA Margin before special items, cpa = currency and portfolio adjusted



Crop Science Off to a Strong Start



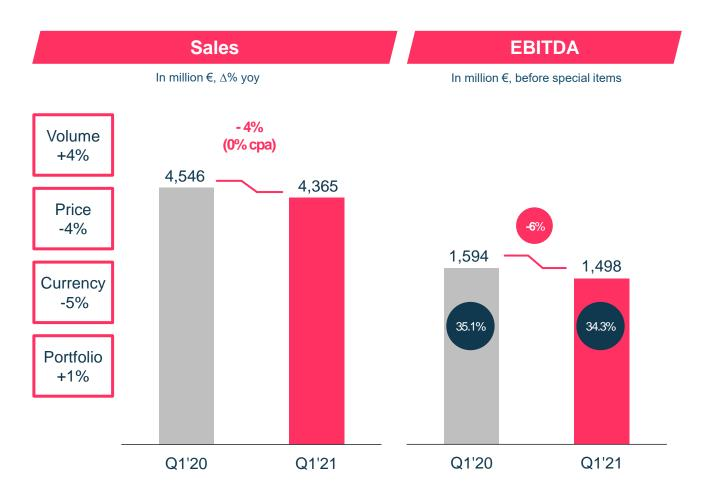
Key Messages

- Positive market sentiment due to high commodity prices for corn and soy
- Soybean Seed & Traits sales with +3% mainly driven by Xtend platform
- Strong cpa growth mainly driven by Fungicides (+22%) and Herbicides (+13%)
- Latin America up 26% and APAC up 29% cpa, while North America is flat
- Corn Seed & Traits on prior year level due to loss of corn license
- EBITDA before special items affected by €252m of negative currency effects and a negative mix effect in sales

[■] EBITDA Margin before special items, cpa = currency and portfolio adjusted



Pharma on Track for Sustained Growth Momentum



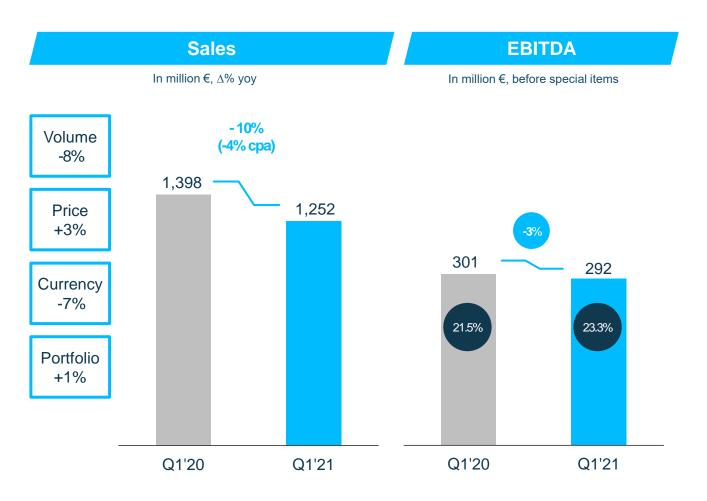
Key Messages

- Good performance of Eylea (+16%) and Xarelto (+7%)
- Good growth momentum for elective treatments: IUD franchise (+8%), Radiology (+3%)
- Finerenone meets primary endpoint in Phase III FIGARO-DKD trial
- Launch of Nubeqa on track
- In China, VBP continued to significantly impact sales of Glucobay and Avelox
- EBITDA before special items affected by negative pricing and currency headwinds (-€57m)

[■] EBITDA Margin before special items, cpa = currency and portfolio adjusted



Consumer Health Continues Outperformance



Key Messages

- Despite challenging Q1 environment, we continue to outperform the market while cycling over record prior-year quarter
- Positive growth momentum for Dermatology (+7% cpa) and Nutritionals (+5% cpa)
- Margin uplift driven by prudent marketing spending and divestment income from non-core brands
- Weak flu season and reduced store traffic weigh on business
- Allergy & Cold with -30% cpa
- Currency headwinds of -€26m impact
 EBITDA before special items

[■] EBITDA Margin before special items, cpa = currency and portfolio adjusted



We Confirm our Outlook for 2021 (as Shown in February)

	———— At constant currencies ¹ —	Expected currency impact ²
Sales	€42bn - €43bn	~ -€2bn
EBITDA margin (before special items)	~ 27%	~ -70bps
Core EPS	€6.10 – €6.30	~ -€50ct
Free Cash Flow	~ -€3bn€4bn³	No major impact
Net financial debt	~ €36bn - €37bn	~ -€1bn

¹ Reflects our 2021 plan at the average actual currencies for 2020

² Currency assumptions based on month-end December spot rates (1 EUR=) 1.23 USD, 6.37 BRL, 8.00 CNY, 127 JPY, 24.4 MXN, 91.9 RUB. Impact is calculated as difference to constant currencies.

³ Settlement payouts of ~€8bn included